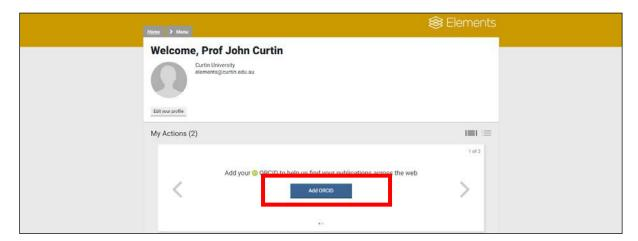
Connect Elements to ORCID

You can connect your Elements profile to ORCID from your <u>Elements</u> account.

Note: if you are off campus you will need <u>VPN access</u> to log in to Elements.

- Log in to Elements.
- Under My Actions click on the link to Add ORCID.

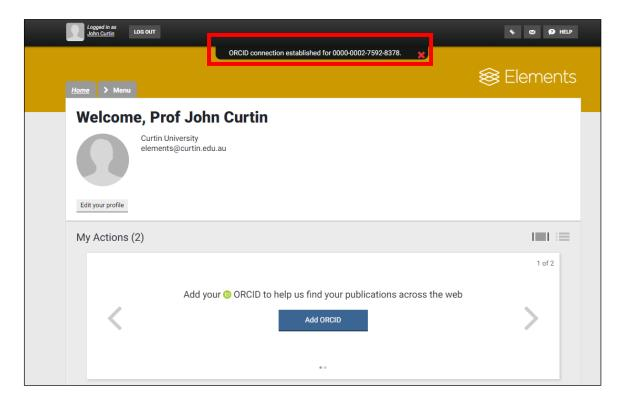


• Sign-in using your ORCID credentials.

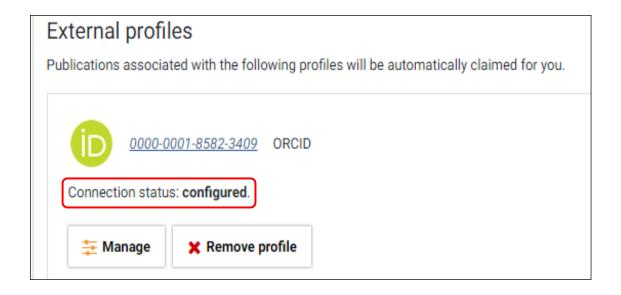


1 | P a g e

• Authorise Elements to connect to ORCID if prompted, and your ORCID will connect to Elements.



- To confirm your Elements profile is connected to ORCID from within Elements navigate to Menu > Manage > Publications > Automatic claiming.
- Under **External profiles** click on the ORCID ID symbol. If your ORCID is connected then it will display as 'connection status configured'.



2 | P a g e

August 2018 3 | Page